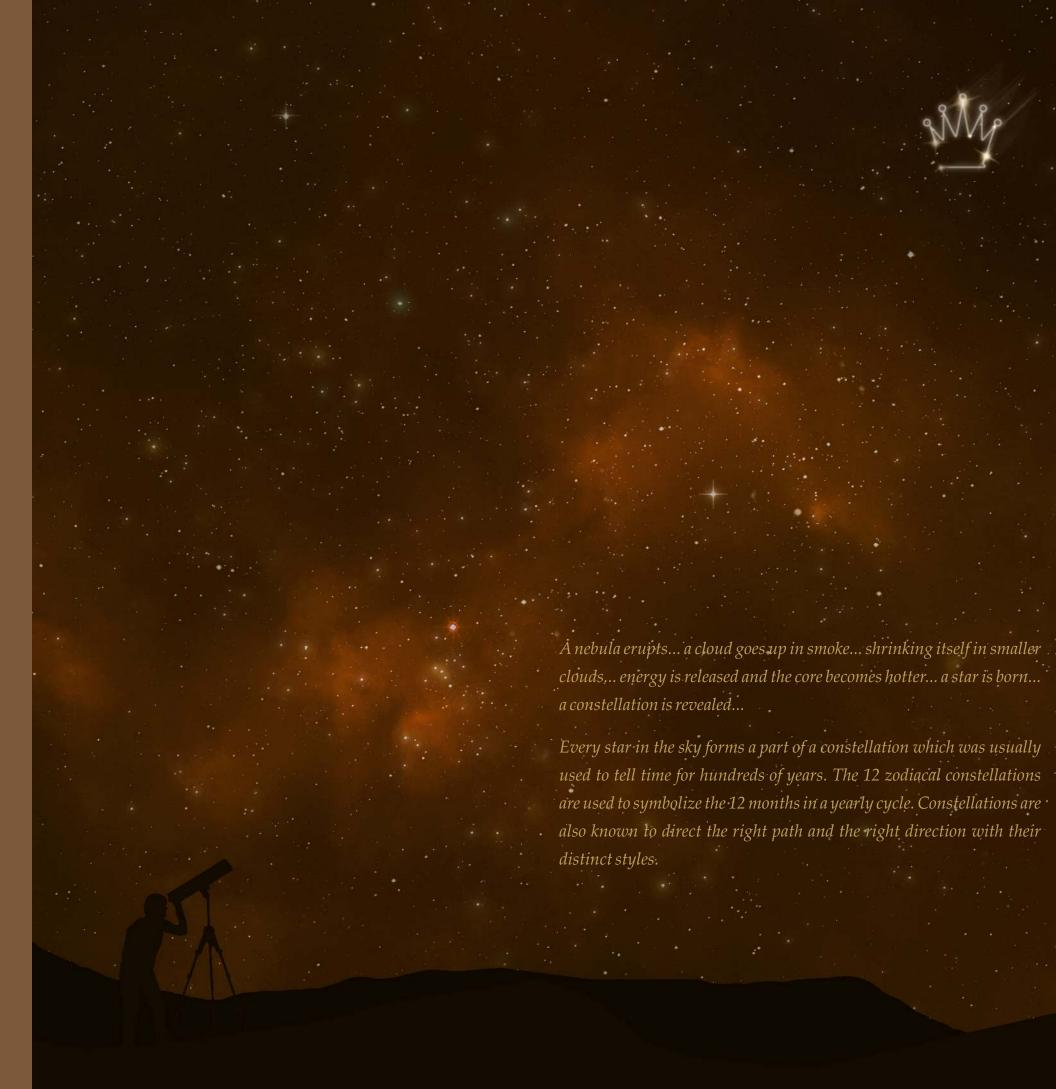
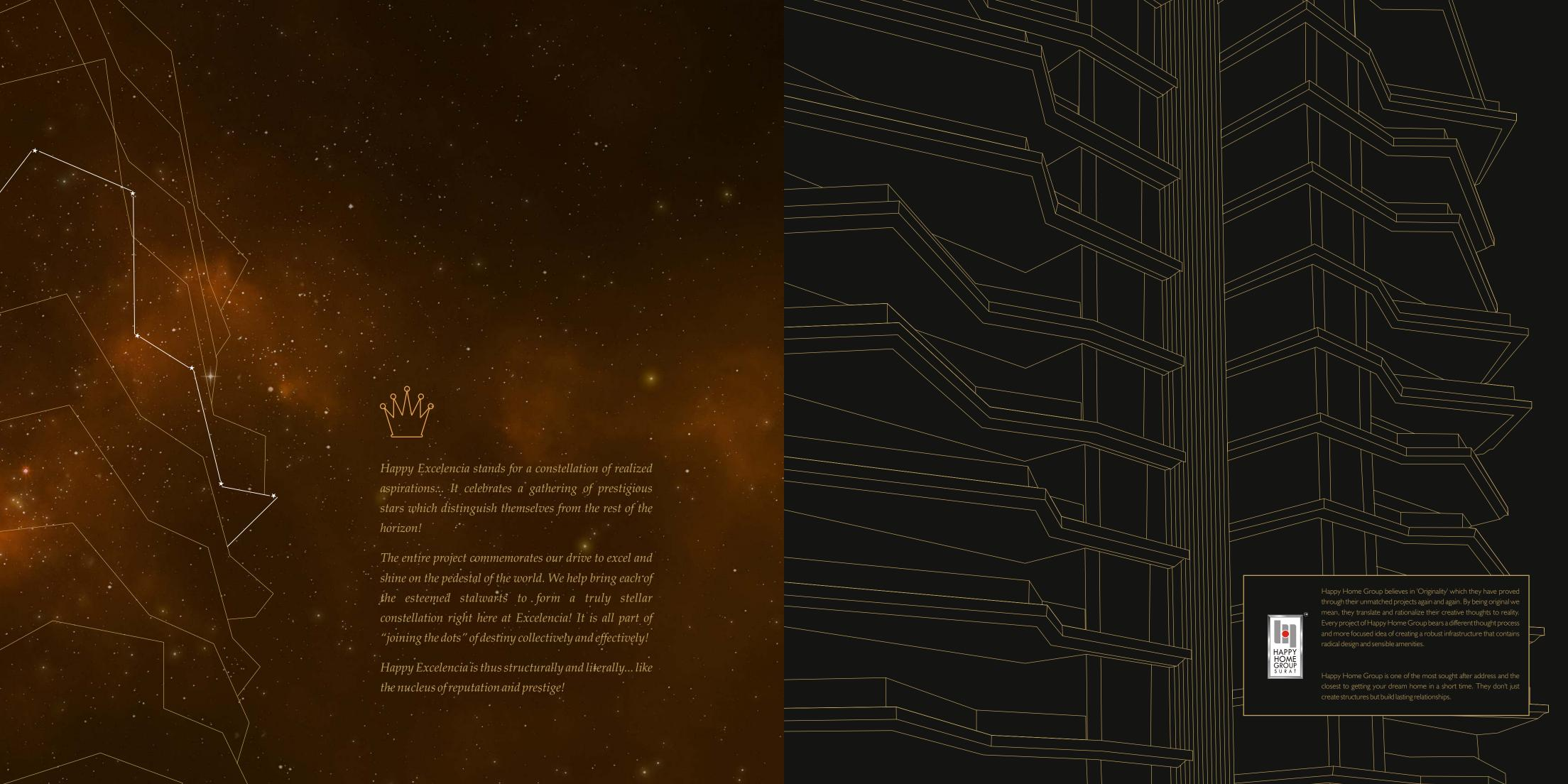


www.happyhomegroup.co.in

The Residence of Prestige





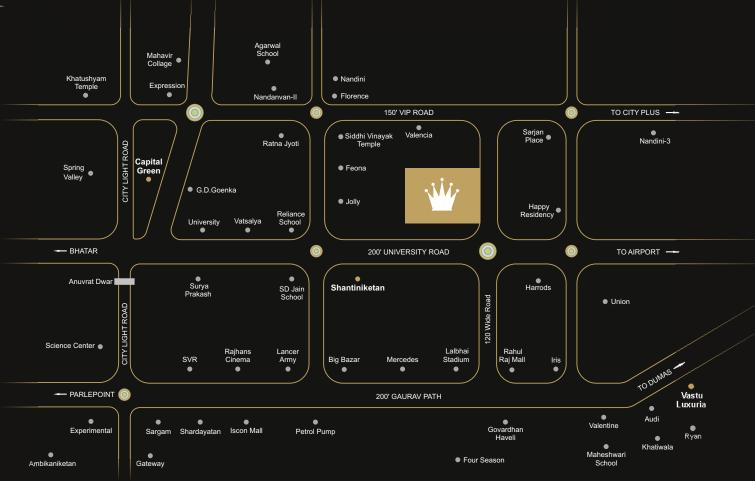
As starry constellations rule the skies in the dark, Happy Excelencia with its ambience and structure, rules the night The Gleaming Entrance



Location Map (Not to Scale)



Enthralling Entrance





I I-storied buildings in 35000+ sq. yards area

5 and 6 BHK Uber Luxurious Abode

Vastu - Compliant Structures

2 Flats on each floor with multiple amenities

Mini bazaar for regular shopping needs

One-touch control for curtains and lights system in Reception & Clubhouse

Electric Car Service for Pedestrians

One and half lakh sq. ft. landscaping and utility area with recycled water

Aroma Garden and Acupressure Garden

Key Card Security Access with Single Entry-Exit





Campus Layout Legend

- 01) Entrance Gate
- 02) Security Cabin
- 03) Children School Van Waiting
- 04) Water Body
- 05) Aroma Garden
- 06) Department Store
- 07) Garden View Seating
- 08) Jogging Track

- 15) Mini-Golf

11) Lawn

16) Lawn Tennis Court

14) Net Cricket Pitch

12) Skating Rink

17) Pavilion / Gazebo

10) Senior Citizen Garden

13) Acupressure Garden

18) Musical Fountain

19) Cycling Track

26) Dais

- 20) Basketball Court
- 21) Volleyball Court
- 22) Hindu Temple
- 23) Life Size Chess
- 24) Human Scale ludo

27) Kids adventure Area

- 25) Amphitheater

- 28) Rock Climbing
- 29) Life Size Piano 30) Children Play Area
- 31) Ramp For Cellar
- 32) Parking
- 33) Kinder Garden
- 34) Swimming Pool (Kids & Adult)







Club House

Legend

01)	Entry
02)	Kitchen
03)	Store Room
04)	Banquet Hall

Performance Dais

Dressing Room

Conference Room

Massage & Spa

Gym Instructor's Cabin

Water Body

Badminton Court Squash Court Music Library

Reading Library Creche

Kid's Nursery Play Station

Motion Game (X-box) Bowling Alley


Dart Room Indoor Game

Swimming Pool


Kid's Pool

Amenities

Happy Excelencia delivers what is expected with excellence and much more...



With one lakh sq feet landscape area and a water body, Excelencia is eco-friendly to the core. Lush green lawns, senior citizen gardens and solar street lights underline the importance we have attached to environment.



Everything you do can be done better from a place of relaxation

Relive your internal spark with our musical fountain, gazebos, temples, jogging and cycling tracks and much more. Relax your mind to relax your body and vice-versa.









Swimming Pool | Kids Pool | Hindu Temple | Jain Temple & Upashray | Gazebos | Musical Fountain | Paved Walk Way Jogging Track | Cycling Track | 1 Lac sq.ft. Landscape Area | Water Body | Lawn | Senior Citizen Garden Kinder Garden | Library | Sun Deck | Green Education For Staff & Residents | Waiting Lounge for Visitors Driver



Boost your aqua spirit of adventure with body and soul together



The neatly etched gardens are like the fantasy of artists and poets galore

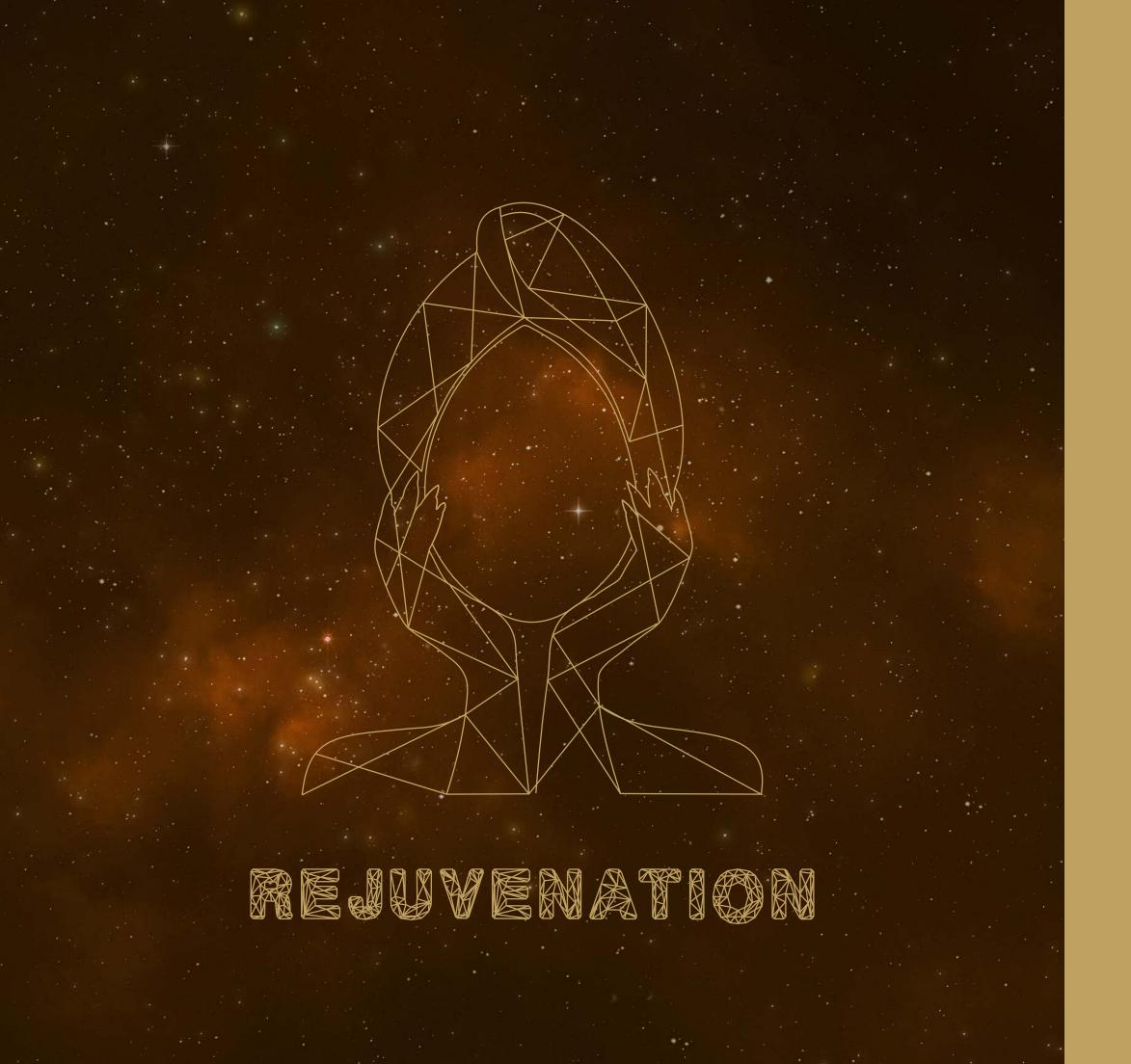




Sobriety and calmness rule in nature's lap here







Sometimes the most important thing in the whole day is the rest we take between two deep breaths

Pamper your senses with a beauty salon, jacuzzi and the sauna while you can even recharge your batteries with the gymnasium, the acupressure garden and the aroma garden.











Beauty Salon | Spa & Sauna | Steam bath | Jacuzzi | Aroma Garden



Peace and comfort drive relaxation and ecstasy by all means /





If you watch a game, it's fun. If you play it, it's recreation



Get sporty and active playing sports including tennis, skating and badminton at our exclusive outdoor games and children play area.













Outdoor Sports | Basketball Court | Volleyball Court | Net Cricket | Lawn Tennis Court | Skating Rink

Mini Golf | Billiards | Table Tennis | Game Zone | Card Room | Carrom | Chess Room and Others | Kids Game

Kids Play Area with Slide, Swing, See Saw, Sandpit | Kids Adventure Area / Rock Climbing | Life Size Chess | Human Scale Ludo

Life Size Piano





Physical strenuous activity creates the right ripples within, always



Sports require dexterity and skill, coupled with unimaginable focus and dedication







We want entertainment than education; although entertainment can educate our senses

Take pleasure at the mini theater or have parties at the banquet hall or party lawn. Groove to the beats at the discotheque and more.












et Hall | Hunge

unger Zone

Discotheque


3D Theater

Open Amphitheater





The opulence of stars is visible only in the realm of luxury and sophistication



The Entertaining Theater

CONVENIENCE

Things are best valued when they are available when you need them the most

Make the best use of what we have provided for your convenience including the valet laundry, the in-house departmental store, key card security access and much more.











Valet Laundry (Dry Cleaning) / Press Facility | Departmental Store (Grocery / Vegetable / Dairy Product) | Key Card Security Access Single Entry - Exit at Premises for Vigilant Security | Demarcated Common Facility for Safety | Handicap Accessibility Service Car Wash Station | Reception Area & Lounge | Visitors Car Parking | Drop Off Plaza | Maximum Day-light & View 11' Floor Height | Multi-Ventilated Structure | Vastu-Compliant Structures | Recycled Water for Landscaping Address Guide Map Board | Golf Car (Electric Car) Service for Pedestrians & Visitors




Beneath the chandeliers, is the existence of those who deserve the spotlight



Starry Abode

The residence of stars



5 and 6 BHK Uber Luxurious Abode



Universal

10573 to 10795 sq.ft. | 6 BHK + Home Theater+ Gym + Sauna - Steam - Jacuzzi + Atelier + Deck



Galaxy

8467 to 8610 sq.ft. | 5 BHK + Home Theater + Gym + Sauna - Steam - Jacuzzi + Atelier + Deck



Star

7583 to 7664 sq.ft. | 5 BHK + Home Theater + Gym + Sauna - Steam - Jacuzzi + Atelier + Deck

Boundless Penthouse with Private Terrace



Living under the canopy of an abode, we define ourselves of who we are





1st, 2nd, 5th, 6th, 9th, 10th Floor

WING - 1

C. A. = 6253 sq.ft.

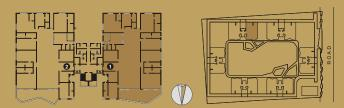
S. A. = 10780 sq.ft.



U-1 (WING - 1)

SUPER BUILTUP AREA

SPACE	MEASUREMENT	AKE
LOBBY	6'-7" x 7'-6"	49.35
ENTRANCE FOYER	16'-8" x 10'-0"	166.64
LIVING ROOM	25'-0" x 44'-0"	1100.00
DECK	48'-0" LONG DECK	620.00
DINING	19'-0" x 24'-4"	462.27
POOJA	8'-8" x 6'-0"	52.02
KITCHEN	20'-4" x 13'-0"	264.29
STORE	6'-0" x 7'-11"	47.52
WASH	14'-0" x 8'-3"	115.50
SUITE BEDROOM - 2	15'-0" x 21'-3"	318.75
A. TOILET	7'-0" x 10'-0"	70.00
DRESS	7'-0" x 10'-11"	76.44
SUITE BEDROOM - 1	22'-4" x 17'-8"	394.57
A.TOILET	9'-4" x 6'-0"	55.98
DRESS	9'-0" x 6'-0"	54.00
MASTER BEDROOM - 3	22'-4" x 13'-0"	290.29
A. TOILET	10'-0" x 6'-0"	60.00
DRESS	12'-0" x 6'-0"	72.00
CHILDREN BEDROOM - 5	22'-4" x 13'-0"	290.29
A. TOILET	9'-4" x 6'-0"	55.98
DRESS	9'-0" x 6'-0"	54.00
MASTER BEDROOM - 4	11'-0" x 18'-0"	198.00
A. TOILET	5'-0" x 9'-0"	45.00
DRESS	5'-0" x 8'-8"	43.35
GUEST BEDROOM - 6	11'-0" x 14'-3"	156.75
A. TOILET	5'-0" x 9'-5"	47.10
HOME THEATRE	16'-4" x 13'-0"	212.29
P. TOILET	5'-0" x 6'-6"	32.50
GYM	15'-0" x 13'-0"	195.00
SAUNA	4'-6" x 6'-0"	27.00
STEAM	4'-6" x 6'-0"	27.00
CHAGING ROOM	4'-0" x 6'-0"	24.00
JACUZZI	7'-0" x 8'-8"	60.69
ATELIER	11'-0" x 12'-6"	137.50
TOILET	5'-0" x 3'-6"	17.50
SERVANT ROOM	7'-2" x 5'-6"	39.41
TOILET	3'-6" x 5'-6"	19.25
COOK ROOM	7'-2" x 5'-6"	39.41
TOILET	3'-6" x 5'-6"	19.25
DRIVER ROOM	7'-2" x 5'-6"	39.41
TOILET	3'-6" x 5'-6"	19.25
PASSAGES + DOOR SILL	-	182.76
TOTAL CARRET AREA		COEO 24 -



UNIVERSAL

11th, 12th Floor

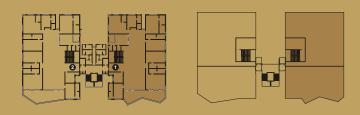
WING - 1

C. A. = 8464 sq.ft. S. A. = 14592 sq.ft.



U-1 (WING - 1)

SPACE	MEASUREMENT	AREA				
LOBBY	6'-7" x 7'-6"	49.35 sq.ft.				
ENTRANCE FOYER	16'-8" x 10'-0"	166.64 sq.ft.				
LIVING ROOM	25'-0" x 44'-0 "	1100.00 sq.ft.				
DECK	48'-0" LONG DECK	619.00 sq.ft.				
DINING	19'-0" x 24'-4"	462.27 sq.ft.				
POOJA	8'-8" x 6'-0"	52.02 sq.ft.				
KITCHEN	20'-4" x 13'-0"	264.29 sq.ft.				
STORE	6'-0" x 7'-11"	47.52 sq.ft.				
WASH	14'-0" x 8'-3"	115.50 sq.ft.				
SUITE BEDROOM - 2	15'-0" x 21'-3"	318.75 sq.ft.				
A. TOILET	7'-0" x 10'-0"	70.00 sq.ft.				
DRESS	7'-0" x 10'-11"	76.44 sq.ft.				
SUITE BEDROOM - 1	22'-4" x 17'-8"	394.57 sq.ft.				
A. TOILET	9'-4" x 6'-0"	55.98 sq.ft.				
DRESS	9'-0" x 6'-0"	54.00 sq.ft.				
MASTER BEDROOM - 3	22'-4" x 13'-0"	290.29 sq.ft.				
A. TOILET	10'-0" x 6'-0"	60.00 sq.ft.				
DRESS	12'-0" x 6'-0"	72.00 sq.ft.				
CHILDREN BEDROOM - 5	22'-4" x 13'-0"	290.29 sq.ft.				
A. TOILET	9'-4" x 6'-0"	55.98 sq.ft.				
DRESS	9'-0" x 6'-0"	54.00 sq.ft.				
MASTER BEDROOM - 4	11'-0" x 18'-0"	198.00 sq.ft.				
A. TOILET	5'-0" x 9'-0"	45.00 sq.ft.				
DRESS	5'-0" x 8'-8"	43.35 sq.ft.				
GUEST BEDROOM - 6	11'-0" x 14'-3"	156.75 sq.ft.				
A. TOILET	5'-0" x 9'-5"	47.10 sq.ft.				
STAIR	16'-4" x 13'-0"	212.29 sq.ft.				
P. TOILET	5'-0" x 6'-6"	32.50 sq.ft.				
GYM	15'-0" x 13'-0"	195.00 sq.ft.				
SAUNA	4'-6" x 6'-0"	27.00 sq.ft.				
STEAM	4'-6" x 6'-0"	27.00 sq.ft.				
CHANGING ROOM	4'-0" x 6'-0"	24.00 sq.ft.				
JACUZZI	7'-0" x 8'-8"	60.69 sq.ft.				
ATELIER	11'-0" x 12'-6"	137.50 sq.ft.				
TOILET	5'-0" x 3'-6"	17.50 sq.ft.				
SERVANT ROOM	7'-2" x 5'-6"	39.41 sq.ft.				
TOILET	3'-6" x 5'-6"	19.25 sq.ft.				
COOK ROOM	7'-2" x 5'-6"	39.41 sq.ft.				
TOILET	3'-6" x 5'-6"	19.25 sq.ft.				
DRIVER ROOM	7'-2" x 5'-6"	39.41 sq.ft.				
TOILET	3'-6" x 5'-6"	19.25 sq.ft.				
PASSAGES + DOOR SILL		183.76 sq.ft.				
TOTAL CARPET AREA OF 11	6252.31 sq.ft.					
	TO THE STATE PROPERTY OF THE POSITION					
PRIVATE TERRACE CARPET	PRIVATE TERRACE CARPET AREA 3292/2					
CABIN & STAIR AREA 12th F	564.90 sq.ft.					
11th FLOOR + 12th FLOOR C	ARPET AREA	8464.00 sq.ft.				
11th FLOOR + 12th FLOOR S	UPER BUILT-UP AREA	14592.00 sq.ft.				







GALAXY
Unit Plan Block
1st, 2nd, 5th, 6th, 9th, 10th Floor

WING - 2
C. A. = 4911 sq.ft.
S. A. = 8467 sq.ft.



WASH 5'-0"x 11'-11" SUITE BEDROOM - 2

G-1 (WING - 2)

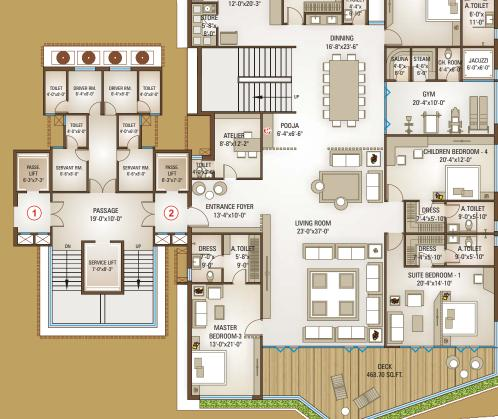
SPACE	MEASUREMENT	AREA
LOBBY	6'-7" x 7'-6"	49.35 s
ENTRANCE FOYER	13'-4" x 10'-0"	133.32 s
LIVING ROOM	23'-0" x 37'-0"	851.00 s
DECK	44'-0" LONG DECK	406.30 s
DINING	16'-8" x 23'-6"	391.60 s
POOJA	6'-4" x 6'-6"	41.15 s
KITCHEN	12'-0" x 20'-3"	243.00 s
STORE	4'-8" x 8'-0"	37.31 s
WASH	5'-0" x 11'-11"	59.56 s
SUITE BEDROOM -1	20'-4" x 14'-10"	301.52 s
A. TOILET	9'-0" x 5'-10"	52.47 s
DRESS	7'-4" x 5'-10"	42.74 s
CHILDREN BEDROOM - 4	20'-4" x 12'-0"	243.98 s
A. TOILET	9'-0" x 5'-10"	52.47 s
DRESS	7'-4" x 5'-10"	42.74 s
GUEST BEDROOM - 5	11'-0" x 13'-11"	153.04 s
A. TOILET	4'-4" x 8'-9"	37.90 s
SUITE BEDROOM - 2	14'-0" x 20'-3"	283,50 s
A. TOILET	6'-0" x 11'-0"	66.00 s
DRESS	6'-0" x 8'-11"	53,47 s
MASTER BEDROOM - 3	13'-0" x 21'-0"	273.00 s
A. TOILET	5'-8" x 9'-0"	50.97 s
DRESS	7'-0" x 9'-0"	63.00 s
HOME THEATRE	17'-6" x 12'-0"	210.00 s
P. TOILET	4'-4" x 6'-10"	29.58 s
GYM	20'-4" x 10'-0"	203.32 s
SAUNA	4'-6" x 6'-0"	27.00 s
STEAM	4'-6" x 6'-0"	27.00 s
JACUZZI	6'-0" x 6'-0"	36.00 s
CHAGING ROOM	4'-4" x 6'-0"	25,99 s
ATELIER	8'-8" x 12'-2"	105,40 s
TOILET	4'-0" x 3'-6"	14,00 s
SERVANT ROOM	6'-6" x 8'-0"	52.00 s
TOILET	4'-0" x 6'-0"	24.00 s
DRIVER ROOM	6'-4" x 8'-0"	50.65 s
TOILET	4'-0" x 8'-0"	32.00 s
PASSAGES + DOOR SILL		144.21 s
		4910.54 s
TOTAL CARPET AREA		



11th, 12th Floor

WING - 2

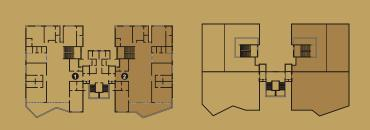
C. A. = 6552 sq.ft. S. A. = 11295 sq.ft.



G-1 (WING - 2)

SPACE	MEASUREMENT	AREA		
LOBBY	6'-7" x 7'-6"	49.35 sq.ft.		
ENTRANCE FOYER	13'-4" x 10'-0"	133.32 sq.ft.		
LIVING ROOM	23-0" x 37-0"	851.00 sq.ft.		
DECK	44'-0" LONG DECK	468.70 sq.ft.		
DINING	16'-8" x 23'-6"	391.60 sq.ft.		
POOJA	6'-4" x 6'-6"	41.15 sq.ft.		
KITCHEN	12'-0" x 20'-3"	243.00 sq.ft.		
STORE	4'-8" x 8'-0"	37.31 sq.ft.		
WASH	5'-0" x 11'-11"	59.56 sq.ft.		
SUITE BEDROOM -1	20'-4" x 14'-10"	301.52 sq.ft.		
A. TOILET	9'-0" x 5'-10"	52.47 sq.ft.		
DRESS	7'-4" x 5'-10"	42.74 sq.ft.		
CHILDREN BEDROOM - 4	20'-4" x 12'-0"	243.98 sq.ft.		
A. TOILET	9'-0" x 5'-10"	52.47 sq.ft.		
DRESS	7'-4" x 5'-10"	42.74 sq.ft.		
GUEST BEDROOM - 5	11'-0" x 13'-11"	153.04 sq.ft.		
A. TOILET	4'-4" x 8'-9"	37.90 sq.ft.		
SUITE BEDROOM - 2	14-0" x 20-3"	283.50 sq.ft.		
A. TOILET	6'-0" x 11'-0"	66.00 sq.ft.		
DRESS	6'-0" x 8'-11"	53.47 sq.ft.		
MASTER BEDROOM - 3	13'-0" x 21'-0"	273.00 sq.ft.		
A. TOILET	5'-8" x 9'-0"	50.97 sq.ft.		
DRESS	7'-0" x 9'-0"	63.00 sq.ft.		
STAIR	17'-6" x 12'-0"	210.00 sq.ft.		
P. TOILET	4'-4" x 6'-10"	29.58 sq.ft.		
GYM	20'-4" x 10'-0"	203.32 sq.ft.		
SAUNA	4'-6" x 6'-0"	27.00 sq.ft.		
STEAM	4'-6" x 6'-0"	27.00 sq.ft.		
JACUZZI	6'-0" x 6'-0"	36.00 sq.ft.		
CHANGING ROOM	4'-4" x 6'-0"	25.99 sq.ft.		
ATELIER	8'-8" x 12'-2"	105.40 sq.ft.		
TOILET	4'-0" x 3'-6"	14.00 sq.ft.		
SERVANT ROOM	6'-6" x 8'-0"	52.00 sq.ft.		
TOILET	4'-0" x 6'-0"	24.00 sq.ft.		
DRIVER ROOM	6'-4" x 8'-0"	50.65 sq.ft.		
TOILET	4'-0" x 8'-0"	32.00 sq.ft.		
PASSAGES + DOOR SILL	143.03 sq.ft.			
TOTAL CARPET AREA OF 11	4971.76 sq.ft.			
PRIVATE TERRACE CARPE	1127.50 sq.ft.			
CABIN & STAIR AREA 12th FL		452.19 sq.ft.		
11th FLOOR + 12th FLOOR CA	6552 00 sq ft			

11th FLOOR + 12th FLOOR SUPER BUILT-UP AREA 11295.00 sq.ft.







STAR Unit Plan Block
1st, 2nd, 5th, 6th, 9th, 10th Floor

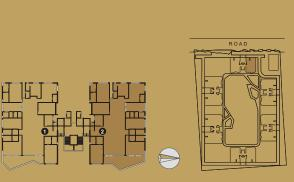
WING - 2

C. A. = 4434 sq.ft.S. A. = 7645 sq.ft.



S-1 (WING - 2)

SPACE	MEASUREMENT	AREA
LOBBY	6'-7" x 5'-4"	35.08 sq
ENTRANCE FOYER	13'-4" x 10'-0"	133.32 sq
LIVING ROOM	22'-0" x 35'-0"	770 sq
DECK	42'-0" WIDE DECK	428.14 sq
DINING	15'-8" x 22'-6"	352.44 sq
POOJA	6'-4" x 5'-6"	34.82 sq
KITCHEN	11'-0" x 19'-3"	211.75 sq
STORE	4'-8" x 8,-0"	37.31 sq
WASH	5'-0" x 10'-11"	54.56 sq
SUITE BEDROOM-1	19'-4" x 13'-10"	267.36 sq
A. TOILET	9'-0" x 5'-10"	52.47 sq
DRESS	6'-4" x 5'-10"	36.91 sq
CHILDREN BEDROOM-4	19'-4" x 11'-0"	212.52 sq
A. TOILET	9'-0" x 5'-10"	52.47 sq
DRESS	6'-4" x 5'-10"	36.91 sq
MASTER BEDROOM-2	13'-0" x 19'-3"	250.25 sq
A. TOILET	6'-0" x 10'-0"	60 sq
DRESS	6'-0" x 8'-11"	53.47 sq
GUEST BEDROOM-5	11'-0" x 12'-11"	142.04 sq
A. TOILET	4'-4" x 7'-9"	31.40 sq
MASTER BEDROOM-3	13'-0" x 19'-0"	247 sq
A. TOILET	5'-6" x 8'-0"	44 sq
DRESS	7'-2" x 8'-0"	57.32 sq
HOME THEATER	17'-6" x 12'-0"	210 sq
P. TOILET	4'-4" x 6'-10"	29.58 sq
GYM	19'-4" x 9'-0"	173.98 sq
SAUNA	4'-2" x 6'-0"	24.99 sq
STEAM	4'-2" x 6'-0"	24.99 sq
JACUZZI	6'-0" x 6'-0"	36 sq
CHAGING ROOM	4'-0" x 6'-0"	24 sq
ATELIER	8'-8" x 11'-2"	96.74 sq
TOILET	4'-0" x 3'-6"	14 sq
SERVANT ROOM	6'-6" x 8'-0"	52 sq
TOILET	4'-0" x 6'-0"	24 sq
PASSAGES +DOOR SILL		122.16 sq
TOTAL CARPET AREA	4433.98 sq	
SUPER BUILTUP AREA		7645.00 sq.



STAR

Pent House S1 11th, 12th Floor

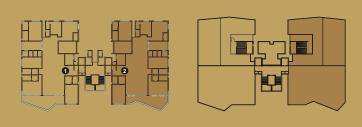
WING - 2 C. A. = 5859 sq.ft.

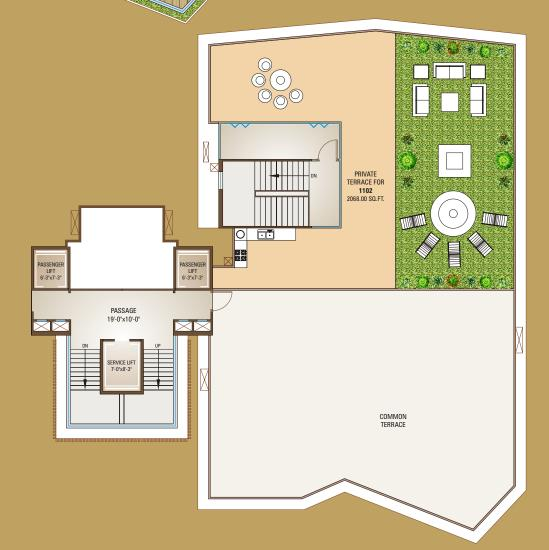
S. A. = 10101 sq.ft.

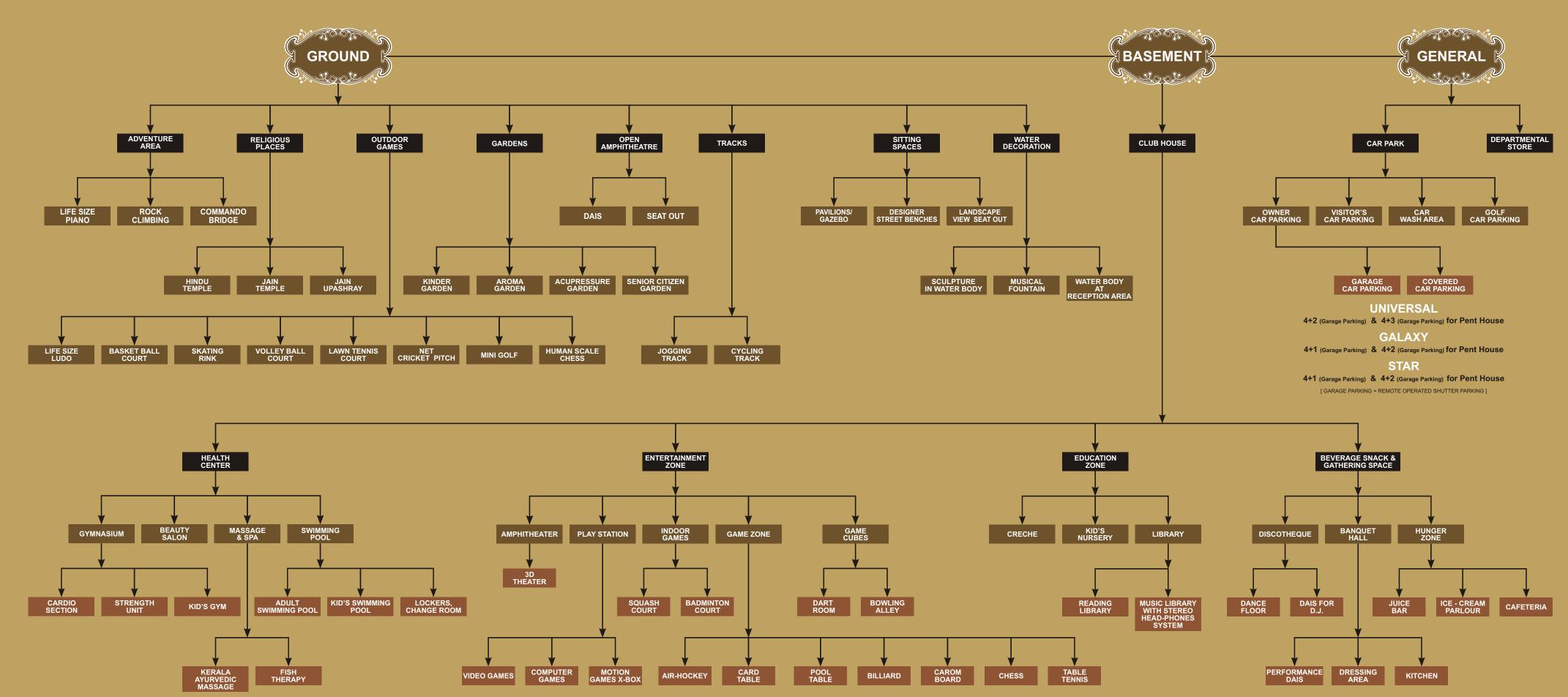


WING -	2)
11110 -	-,

SPACE	MEASUREMENT	AREA
LOBBY	6-7" x 5'-4"	35.08 sq.ft.
ENTRANCE FOYER	13'-4" x 10'-0"	133.32 sq.ft.
LIVING ROOM	22'-0" x 35'-0"	770 sq.ft.
DECK	42'-0" WIDE DECK	391.77 sq.ft.
DINING	15'-8" x 22'-6"	352.44 sq.ft.
POOJA	6'-4" x 5'-6"	34.82 sq.ft.
KITCHEN	11'-0" x 19'-3"	211.75 sq.ft.
STORE	4'-8" x 8'-0"	37.31 sq.ft.
WASH	5'-0" x 10'-11"	54.56 sq.ft.
SUITE BEDROOM-1	19'-4" x 13'-10"	267.36 sq.ft.
A. TOILET	9'-0" x 5'-10"	52.47 sq.ft.
DRESS	6'-4" x 5'-10"	36.91 sq.ft.
CHILDREN BEDROOM-4	19'-4" x 11'-0"	212.52 sq.ft.
A. TOILET	9'-0" x 5'-10"	52.47 sq.ft.
DRESS	6'-4" x 5'-10"	36.91 sq.ft.
MASTER BEDROOM-2	13'-0" x 19'-3"	250.25 sq.ft.
A. TOILET	6'-0" x 10'-0"	60 sq.ft.
DRESS	6'-0" x 8'-11"	53.47 sq.ft.
GUEST BEDROOM-5	11'-0" x 12'-11"	142.04 sq.ft.
A. TOILET	4'-4" x 7'-9"	31.40 sq.ft.
MASTER BEDROOM-3	13'-0" x 19'-0"	247 sq.ft.
A. TOILET	5'-6" x 8'-0"	44 sq.ft.
DRESS	7'-2" x 8'-0"	57.32 sq.ft.
STAIR	17'-6" x 12'-0"	210 sq.ft.
P. TOILET	4'-4" x 6'-10"	29.58 sq.ft.
GYM	19'-4" x 9'-0"	173.98 sq.ft.
SAUNA	4'-2" x 6'-0"	24.99 sq.ft.
STEAM	4'-2" x 6'-0"	24.99 sq.ft.
JACUZZI	6'-0" x 6'-0"	36 sq.ft.
CHANGING ROOM	4'-0" x 6'-0"	24 sq.ft.
ATELIER	8'-8" x 11-2"	96.74 sq.ft.
TOILET	4'-0" x 3'-6"	14 sq.ft.
SERVANT ROOM	6'-6" x 8'-0"	52 sq.ft.
TOILET	4'-0" x 6'-0"	24 sq.ft.
PASSAGES +DOOR SILL		122.37 sq.ft.
TOTAL CARPET AREA OF 1	4397.82 sq.ft.	
PRIVATE TERRACE CARPE	T ADEA 2069/2	1024 00 00 #
CABIN & STAIR AREA 12 th F	1034.00 sq.ft.	
	426.31 sq.ft.	
11" FLOOR + 12" FLOOR C	5859.00 sq.ft.	
11th FLOOR + 12th FLOOR S	UPER BUILT-UP AREA	10101.00 sq.ft.







₩ Werkstoff Specificazione



COLOUR	DOOM NAME		DADO	/ SKIRTING	DOC	DR .	1	WINDOW / VENTILATIC	N	WALL	FINISH
CODE	ROOM NAME	FLOOR FINISH	LEVEL	MATERIAL	SHUTTER	FRAME	SHUTTER	SHUTTER FRAME	FRAME	1ST COAT	2ND COAT
	ENTRANCE FOYER	ITALIAN MARBLE	3" HEIGHT	ITALIAN MARBLE	VENEER FINISHED SAFETY DOOR WITH MATTE POLISH	TEAK WOOD WITH MATTE POLISH			TEAK WOOD WITH MATTE POLISH	GYPSUM PLASTER	WHITE LAPI FINISH
	LIVING ROOM	ITALIAN MARBLE	3" HEIGHT	ITALIAN MARBLE	VENEER FINISHED DOOR WITH MATTE POLISH	TEAK WOOD WITH MATTE POLISH	GSFD (GLASS SLIDING FOLDING DOOR)		ITALIAN MARBLE	GYPSUM PLASTER	WHITE LAPI FINISH
	DINING ROOM	ITALIAN MARBLE	3" HEIGHT	ITALIAN MARBLE			DGU	ALUMINIUM ANODIZED	ITALIAN MARBLE	GYPSUM PLASTER	WHITE LAPI FINISH
	KITCHEN	ITALIAN MARBLE	9'-0" HEIGHT	ITALIAN MARBLE (QUARTZ PLATFORM)			DGU	ALUMINIUM ANODIZED	ITALIAN MARBLE	GYPSUM PLASTER	WHITE LAPI FINISH
	DECK	WOODEN DECK	3" HEIGHT	WOODEN SKIRTING	DOUBLE GLAZED REFLECTIVE GLASS S. FD.	COMPOSITE MARBLE				GYPSUM PLASTER	WHITE LAPI FINISH
	GYM	RUBBER FLOORING			DESIGNER GLASS DOOR	COMPOSITE MARBLE	DGU	ALUMINIUM ANODIZED	COMPOSITE MARBLE	GYPSUM PLASTER	WHITE LAPI FINISH
	POOJA	ITALIAN MARBLE	3" HEIGHT	ITALIAN MARBLE						GYPSUM PLASTER	WHITE LAPI FINISH
	STEAM	GRANITE	9' HEIGHT	GRANITE/GRANAMITE	VENEER FINISHED FLUSH DOOR WITH MATTE POLISH	COMPOSITE MARBLE				ROUGH PLASTER	VITRIFIED TILES
	SAUNA	PINE-WOOD PANELS	PINE WOOD PANEL	PINE WOOD PANEL	VENEER FINISHED FLUSH DOOR WITH MATTE POLISH	PINE WOOD				MALA PLASTER	PINE-WOOD PANELS
	CHANGE ROOM	VITRIFIED TILES	9'-0" HEIGHT	VITRIFIED TILES	DESIGNER GLASS DOOR	COMPOSITE MARBLE				ROUGH PLASTER	VITRIFIED TILES
	JACUZZI	MOSAIC TILES	9'-0" HEIGHT	MOSAIC TILES	DESIGNER GLASS DOOR	COMPOSITE MARBLE				GYPSUM PLASTER	WHITE LAPI FINISH
	HOME THEATRE	CARPET FINISH	3" HEIGHT	WOODEN PANEL	VENEER FINISHED FLUSH DOOR WITH MATTE POLISH	COMPOSITE MARBLE	DGU	ALUMINIUM ANODIZED	COMPOSITE MARBLE	GYPSUM PLASTER	WHITE LAPI FINISH
	SUITE BEDROOM - 1	ITALIAN MARBLE	3" HEIGHT	ITALIAN MARBLE	VENEER FINISHED FLUSH DOOR WITH MATTE POLISH	COMPOSITE MARBLE	DGU	ALUMINIUM ANODIZED	COMPOSITE MARBLE	GYPSUM PLASTER	WHITE LAPI FINISH
	SUITE BEDROOM - 2	ITALIAN MARBLE	3" HEIGHT	ITALIAN MARBLE	VENEER FINISHED FLUSH DOOR WITH MATTE POLISH	COMPOSITE MARBLE	DGU	ALUMINIUM ANODIZED	COMPOSITE MARBLE	GYPSUM PLASTER	WHITE LAPI FINISH
	MASTER BEDROOM-1	WOODEN PANELS	3" HEIGHT	WOODEN PANELS	VENEER FINISHED FLUSH DOOR WITH MATTE POLISH	COMPOSITE MARBLE	DGU	ALUMINIUM ANODIZED	COMPOSITE MARBLE	GYPSUM PLASTER	WHITE LAPI FINISH
	MASTER BEDROOM-2	WOODEN PANELS	3" HEIGHT	WOODEN PANELS	VENEER FINISHED FLUSH DOOR WITH MATTE POLISH	COMPOSITE MARBLE	DGU	ALUMINIUM ANODIZED	COMPOSITE MARBLE	GYPSUM PLASTER	WHITE LAPI FINISH
	MASTER BEDROOM-3	WOODEN PANELS	3" HEIGHT	WOODEN PANELS	VENEER FINISHED FLUSH DOOR WITH MATTE POLISH	COMPOSITE MARBLE	DGU	ALUMINIUM ANODIZED	COMPOSITE MARBLE	GYPSUM PLASTER	WHITE LAPI FINISH
	MASTER BEDROOM-4	ITALIAN MARBLE	3" HEIGHT	ITALIAN MARBLE	VENEER FINISHED FLUSH DOOR WITH MATTE POLISH	COMPOSITE MARBLE	DGU	ALUMINIUM ANODIZED	COMPOSITE MARBLE	GYPSUM PLASTER	WHITE LAPI FINISH
	S.B.DRESS - 1	ITALIAN MARBLE	3" HEIGHT	ITALIAN MARBLE	VENEER FINISHED FLUSH DOOR WITH MATTE POLISH	COMPOSITE MARBLE				GYPSUM PLASTER	WHITE LAPI FINISH
	S.B.DRESS - 2	ITALIAN MARBLE	3" HEIGHT	ITALIAN MARBLE	VENEER FINISHED FLUSH DOOR WITH MATTE POLISH	COMPOSITE MARBLE				GYPSUM PLASTER	WHITE LAPI FINISH
	M.B.DRESS - 1	WOODEN PANELS	3" HEIGHT	WOODEN PANELS	VENEER FINISHED FLUSH DOOR WITH MATTE POLISH	COMPOSITE MARBLE				GYPSUM PLASTER	WHITE LAPI FINISH
	M.B.DRESS - 2	WOODEN PANELS	3" HEIGHT	WOODEN PANELS	VENEER FINISHED FLUSH DOOR WITH MATTE POLISH	COMPOSITE MARBLE				GYPSUM PLASTER	WHITE LAPI FINISH
	M.B.DRESS - 4	ITALIAN MARBLE	3" HEIGHT	ITALIAN MARBLE	VENEER FINISHED FLUSH DOOR WITH MATTE POLISH	COMPOSITE MARBLE				GYPSUM PLASTER	WHITE LAPI FINISH
	S.B.TOILET - 1	ITALIAN MARBLE	9'-0" HEIGHT	ITALIAN MARBLE (FUSION WITH HARD MATERIAL)	VENEER FINISHED FLUSH DOOR WITH MATTE POLISH	COMPOSITE MARBLE	GLAZED OPENABLE	ALUMINIUM ANODIZED	COMPOSITE MARBLE	ROUGH PLASTER	ITALIAN MARBLE (FUSION WITH HARD MATERIAL)
	S.B.TOILET - 2	ITALIAN MARBLE	9'-0" HEIGHT	ITALIAN MARBLE (FUSION WITH HARD MATERIAL)	VENEER FINISHED FLUSH DOOR WITH MATTE POLISH	COMPOSITE MARBLE	GLAZED OPENABLE	ALUMINIUM ANODIZED	COMPOSITE MARBLE	ROUGH PLASTER	ITALIAN MARBLE (FUSION WITH HARD MATERIAL)
	M.B.TOILET - 1	COMPOSITE MARBLE	9'-0" HEIGHT	COMPOSITE MARBLE (FUSION WITH HARD MATERIAL)	VENEER FINISHED FLUSH DOOR WITH MATTE POLISH	COMPOSITE MARBLE	GLAZED OPENABLE	ALUMINIUM ANODIZED	COMPOSITE MARBLE	ROUGH PLASTER	GRANAMITE (FUSION WITH HARD MATERIAL)
	M.B.TOILET - 2	COMPOSITE MARBLE	9'-0" HEIGHT	COMPOSITE MARBLE (FUSION WITH HARD MATERIAL)	VENEER FINISHED FLUSH DOOR WITH MATTE POLISH	COMPOSITE MARBLE	GLAZED OPENABLE	ALUMINIUM ANODIZED	COMPOSITE MARBLE	ROUGH PLASTER	(FUSION WITH HARD MATERIAL)
	M.B.TOILET - 3	WOODEN VITRIFIED	9'-0" HEIGHT	GRANAMITE (FUSION WITH HARD MATERIAL)	VENEER FINISHED FLUSH DOOR WITH MATTE POLISH	COMPOSITE MARBLE	GLAZED OPENABLE	ALUMINIUM ANODIZED	COMPOSITE MARBLE	ROUGH PLASTER	GRANAMITE (FUSION WITH HARD MATERIAL)
	M.B.TOILET - 4	ITALIAN MARBLE	9'-0" HEIGHT	ITALIAN MARBLE (FUSION WITH HARD MATERIAL)	VENEER FINISHED FLUSH DOOR WITH MATTE POLISH	COMPOSITE MARBLE	GLAZED OPENABLE	ALUMINIUM ANODIZED	COMPOSITE MARBLE	ROUGH PLASTER	GRANAMITE (FUSION WITH HARD MATERIAL)
	P.TOILET	GRANAMITE	9'-0" HEIGHT	GRANAMITE (FUSION WITH HARD MATERIAL)	VENEER FINISHED FLUSH DOOR WITH MATTE POLISH	COMPOSITE MARBLE	GLAZED OPENABLE	ALUMINIUM ANODIZED	COMPOSITE MARBLE	ROUGH PLASTER	GRANAMITE (FUSION WITH HARD MATERIAL)
	STORE	GRANAMITE	9'-0" HEIGHT	GRANAMITE (GRANITE RACK)	VENEER FINISHED FLUSH DOOR WITH MATTE POLISH	COMPOSITE MARBLE				ROUGH PLASTER	GRANAMITE (GRANITE RACK)
	WASH	GRANITE	9'-0" HEIGHT	GRANAMITE	VENEER FINISHED FLUSH DOOR WITH MATTE POLISH	COMPOSITE MARBLE	DGU	ALUMINIUM ANODIZED	COMPOSITE MARBLE	ROUGH PLASTER	GRANAMITE
	ATELIAR	GRANAMITE	3" HEIGHT	GRANAMITE	VENEER FINISHED FLUSH DOOR WITH MATTE POLISH	COMPOSITE MARBLE	DGU	ALUMINIUM ANODIZED	COMPOSITE MARBLE	GYPSUM PLASTER	WHITE LAPI FINISH
	SERVANT / DRIVER / COOK ROOM	GRANAMITE	3" HEIGHT	GRANAMITE	VENEER FINISHED FLUSH DOOR WITH MATTE POLISH	GRANITE	GLAZED SLIDING	ALUMINIUM ANODIZED	GRANITE	GYPSUM PLASTER	WHITE LAPI FINISH
	SERVANT RM. TOILET	GRANAMITE	9'-0" HEIGHT	GRANAMITE	VENEER FINISHED FLUSH DOOR WITH MATTE POLISH	GRANITE	GLAZED OPENABLE	ALUMINIUM ANODIZED	GRANITE	ROUGH PLASTER	GRANAMITE
	ATELIER TOILET	VITRIFIED TILES	9'-0" HEIGHT	VITRIFIED TILES	VENEER FINISHED FLUSH DOOR WITH MATTE POLISH	GRANITE	GLAZED OPENABLE	ALUMINIUM ANODIZED	GRANITE	ROUGH PLASTER	GRANAMITE

₩ Colaborado Marcas



The Fastest Elevators in the World
Reduce Environmental Pollution by Eco-Products / Services & Management
Latest Technology for Better, Smooth Ride
Automatic Glass Doors
Fire Alarms
CCTV & Intercom
Full height Mirror
S.S. Finish Cabin for Executive look with LED Lights
Digital display with Touch Buttons & Jerk free Landing



VRV Ducking System
5 Star Rating A/c for Electricity Savings
Technology which Purify the Air for Healthy Breathing
Silent Working for Noise free Environment
World Leading A/c Manufacturing Japanese Company
World Leader in Air Conditioning Systems for Residential, Commercial And Industrial use



In All the Bathrooms
Word's No.1 fittings Brand
German Design & Engineering
Gives you 10 Year Warranty on all Functional parts
Eco Friendly Design - Saves Water
Smoothest handling

European Design & World Class Engineering



Trusted Global Partner for Premium Access Solutions & Services
Major Production Plants in Europe, Singapore, Malaysia, China, North & South America
ISO 9001, ISO 14001, DIN/BSEN 16001 & DHSAS 18001 (occupational Health & Safety System)
Reduced outside Noise due to Excellent Insulation Properties
Fitted with Special Monsoon Proof Features to Prevent Heavy Maintenance Free & Eco Friendly



Largest Manufacturers of Furniture fittings
German Brand
Celebrates its 125th Anniversary (1888-2013)
All the Rooms Doors are Loaded with World's Most Favorite Brand
Corrosion Resistant with High Grade AISI 316 Stainless Steel
Fire Resistance
Tested by World's Largest (bodycote) Testing Group for its - Mechanical and
Product Life Cycle Standards
Lead Certified World's Most Favorite



Energy Efficient & Eco Friendly
Known for the Clearest Mirror in the World.
The Eco-friendly Mirrors are Manufactured with Lead-free Paint,
Very Low Volatile Organic Compound (VOC) And Formaldehyde
Environment Friendly Sustainable Products
SGG Mirrors are Clearer, Brighter, Distortion free and more
Durable than other Mirrors in its class
Manufactured with State of the Art Technology Innovative
Machine for Excellent Fit & Finish Quality
India's Leading and Most Favorite Brand



Finolex Cables is the Market Leader in Electrical Wires ISO 9001-2008 Certified Company Shock Proof & Fire Resistance ISO 14001-2004 Standard Company.

lananese Technology



I-MARK Awarded (India Design Mark)
S.S. Finish Balustrade for the Elegant Looks
Modern Machinery Achieving Highest Quality
Made of Anti Corrosive High Grade 316 Stainless Steel Material



Light Control with Symbols

Led Light for Night Vision
Feather Touch
Shock Proof
Screw Less Terminals for Faster, Simpler and Safer Wiring
Inner Metal Plate for Preventing Warpage
Specially Textured Surface with Matte Finish and Sleek Plate Design



All Kitchens are loaded with Auto clean Technology Chimney
Auto Exhaust (filter) which don't require any extra Exhaust Duct
Digital Display & Bottons
Suction Capacity of 700 M3 / Hr. with Baffle Filter
Stainless Steel Fit & Finish for the Gorgeous Looks
Life Time Warranty on Parts
Max noise level - 67 Dba
High Durability



German Design & Engineering
Gives You 10 Year Warranty on all Functional Parts
Eco Friendly Design - Saves Water
Automatic Control Systems with Air Massagem Water Massage Options in Executive Rooms.



Asia's Largest Integrated Diesel Generator 80 Years of Experience in Project Engineering & Execution Sustain a Leadership Position through total customer Satisfaction Full Power backup in Case of Failure of Electricity service Energy Efficient and Eco-Friendly Generator which Saves max fuel



Over 130 Years of Experience
Leading edge Design
Advanced Technologies
Renowned Craftsmanship
All Toilets are Wall Mounted with in Built Jet Spray for Easy Cleaning
Eco Friendly Design Flush which Saves Water
Full Flush & Half Flush Option for Water Saving



Club common toilets are Loaded with Automatic sense Hand Dryer Surface Mounted with White Powder Coated Dries Hand Completely in 10-15 Seconds 95% Cost Savings V/s Paper towel Uses 80% Less Energy Lead Certified Design

Note :- Brands may be substituted by Equivalent Brands in case of non-availability of Products or any other reasons.

₩ Caracterysticas

Precinct Conveniences :-

- Golf Car (Electric Car) Service For Pedestrians & Visitors
- Solar Street Light
- Departmental Store (Grocery / Vegetable / Dairy Product)
- Valet Laundry (Dry Cleaning) / Press Facility
- Key Card Security Access
- Handicap Accessibility
- Drop-Off Plaza
- Car Wash Station
- Wi-fi
- 11' Floor Height (Slab Top to Slab Top)
- Demarcated Common Facility For Safety
- Maximum Day Light & View
- All Side Ventilated Structure
- Vastu Compliant
- Green Education For Staff
- Address Guide Map Board
- Waiting Lounge For Visitor's Driver
- Single Entry Exit in Premises for Vigilant Security

Reception Foyer

- Triple Height Waiting Lounge
- Canopy
- First Impression of Lavishness & Luxury
- Italian Marble Flooring With Lighting
- Mitsubishi A.C.
- Auto Sensor Auto Entrance Glass Door
- Intercom & Video Door Phone
- Electronic Digital Name Plate
- CCTV
- LCD

Basic Campus Need

- Society Conference Office
- Driver Seating In Each Apartment
- Security Room In Each Apartment
- Common Staff Room For Society Maintenance

Toilets

- All Floor Trap with S.S. Finishes
- No Sunk in Toilets
- Modular False Ceiling in All Toilets for Easy Maintenance

Fire Safety (As Per GDCR Norms)

- Fire Hydrant System
- Fire Safety Equipment
- Water Sprinkler System

IBMS For Club House & Reception

- One Touch Control of Curtains & Lights System
- Fully Automatic
- Power Saving Auto On/Off. Sensor if Person is not in that Particular Area

Air-Conditioner System

 VRV (Mitsubishi/ Daikin/ Equivalent Brand) Outdoor Unit Only with Entry - Level Copper Piping in Each Flat will be Provided - 28 HP in Universal Type, 24 HP in Galaxy Type, 22 HP in Star Type

Elevation

Innovative Unique Design

Generator

 Full Power Backup in Flat Plus Common Utilities as per NBC Norms

Parking - Garage Car Park

- 6 Car Parking For Universal Type Including 2 Garage Parking
- 5 Car Parking For Galaxy Type Including 1 Garage Parking
- 5 Car Parking For Star Type Including 1 Garage Parking
- 7 Car Parking in Pent House For Universal Type Including 3 Garage Parking
- 6 Car Parking in Pent House For Galaxy Type Including 2 Garage Parking
- 6 Car Parking in Pent House For Star Type Including 2 Garage Parking
- 40 Visitor's Car Parking
- Car Garage Provided to Each Flat Holder with Shutter & Remote Control Access, So that the Expensive Car Can be Kept in the Locked Room Space.

 (2 Car in Universal Type & 1 Car in Galaxy/Star Type)
- Tri-mix Concrete Road

Designed hard scape and Landscape area is located in such a way that all Flats open up and merge in Green Zone which make whole

Campus very Live & Environment Friendly. Even different Refreshment Activities are incorporated in Landscape area.

 Shaded Car Parking With A Provision Of Poly Carbonate Sheet At Ground Level

Construction Linked Payment Plan

Time of Booking 5% 1st Month 15% Digging Start Raft Floor Slab 5% Ground Floor Slab 5% 1st floor Slab 2nd, 3rd, 4th floor Slab 5th, 6th, 7th floor Slab 5% 8th, 9th, 10th floor Slab 5% 11th, 12th floor Slab 5% Masonry Completed 10% Plaster Completed 10% 10% Flooring Completed 5% Plumbing / Electric / Colour Completed Documentation / Possession Time 5% OR

Regular Payment Time

 Time of Booking
 : 5%


 30 Day
 : 15%

 Monthly Installment
 : 2.5% x 32

 (Total 36 Months)

Please Remember

- Outlook of the Scheme is Strictly NOT PERMITTED during & after the completion of the Project. Internal Changes will be done with Prior Permission & will be Charged extra.
- Legal Document & File Charges, Service Tax / GST, Vat, All GEB Expenses, Safety Grill, Gas Line, Society Formation, Advance Society Maintenance Charges will be beared by purchaser.
- Continuous default's Payments leads to Cancellation of Deal.
- Super built up area 42%.
- If Any Changes in Rules & Regulation of any Government Authority it's bounded to all Members.



There are many who build houses.
Only a few build homes.



ISO 9001 : 2015 ISO 14001 : 2015 ISO 45001 : 2018

www.happyhomegroup.co.in HAPPY 2 HELP (24x7) € 7878 808080



Corporate Office : "SHANTINIKETAN" 1st Floor, Nr. S. D. Jain School, University - Airport Road, Vesu Cross Road, Surat - 7.

www.gujrera.gujarat.gov.in | RERA REG.: PR/GJ/SURAT/SURAT CITY/SUDA/RAA00206/210917

TEAM



ARCHITECTS' ARTISTR Y e-Mail: ar.artistry@gmail.com

> SURESH B. MODIY A CONSUL TING ENGINEER e-mail: suresh_modiya@yahoo.in



TECHNOCRA T CONSUL TANT

CIVIL & STRUCTURAL ENGINEERS

MAL WAWALA ENGINEERING SER VICES PVT . L TD. e-mail: office.mespl@gmail.com

Catalogue Design & Printed by



eyecon

Stereo 3D & Animation

www.eyecondesign.in



Post Production





Univercity - Airport Road, B/H - Lalbhai Stadium, Near Rahulraj Mall, Vesu, Surat.